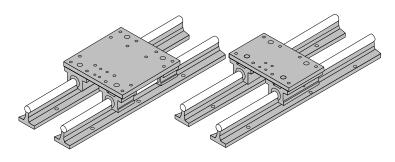
FluoroNyliner 1VC

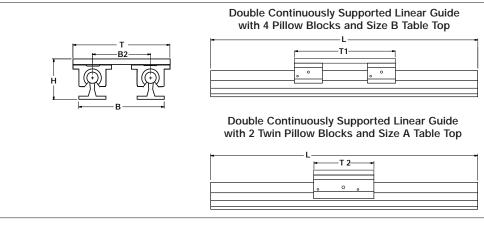
Linear Guide #5

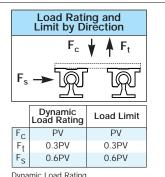
with Table Top

Corrosive/Contaminated Environments

INCH







Dynamic Load Rating
PV value used in life calculation.
Load Limit
Maximum allowable PV applied to bearing.

FluoroNyliner* Lin	FluoroNyliner* Linear Guide 1VC Double Continuously Supported with 4 Pillow Blocks and Table Top (size B) (Dimensions in inches)												
Part	Nominal	T1	Т	Н	В	B2	Maximum	Pillow	Shaft				
Number	Diameter						Stroke	Block	Support				
							Length		Rail				
									Assembly				
1VC-08-FAB	.50	5.5	5.5	2.187	4.75	3.25	L-(5.5)	FNYBUPBO08A-XS	SRA-8-XS-SS				
1VC-12-FAB	.75	7.5	7.5	2.937	6.25	4.50	L-(7.5)	FNYBUPBO12A-XS	SRA-12-XS-SS				
1VC-16-FAB	1.00	9.0	9.0	3.437	7.63	5.50	L-(9.0)	FNYBUPBO16A-XS	SRA-16-XS-SS				
1VC-20-FAB	1.25	11.0	11.0	4.375	9.25	6.75	L-(11.0)	FNYBUPBO20A-XS	SRA-20-XS-SS				
1VC-24-FAB	1.50	13.0	13.0	5.000	11.00	8.00	L-(13.0)	FNYBUPBO24A-XS	SRA-24-XS-SS				

FluoroNyliner Linear Guide 1VC Double Continuously Supported with 2 Twin Pillow Blocks and Table Top (size A) (Dimensions in inch											
Part	Nom.	T2	Т	Н	В	B2	Maximum	Pillow	Shaft		
Number	Dia.						Stroke	Block	Support		
							Length		Rail		
									Assembly		
1VC-08-HAA	.50	3.5	5.5	2.187	4.75	3.25	L-(3.5)	FNYBUTWNO08A-XS	SRA-8-XS-SS		
1VC-12-HAA	.75	4.5	7.5	2.937	6.25	4.50	L-(4.5)	FNYBUTWNO12A-XS	SRA-12-XS-SS		
1VC-16-HAA	1.00	6.0	9.0	3.437	7.63	5.50	L-(6.0)	FNYBUTWNO16A-XS	SRA-16-XS-SS		
1VC-20-HAA	1.25	7.5	11.0	4.375	9.25	6.75	L-(7.5)	FNYBUTWNO20A-XS	SRA-20-XS-SS		
1VC-24-HAA	1.50	9.0	13.0	5.000	11.00	8.00	L-(9.0)	FNYBUTWNO24A-XS	SRA-24-XS-SS		

Maximum Operating Parameters per Bearing

Characteristic	Limit									
Liner Temperature Range	-240° C to 288° C (-400° F to 550° F)									
Velocity, dry	42.7 m/min. Continuous									
Velocity, dry	122 m/min. Intermittent									
Velocity, lubricated	122 m/min. Continuous									
Pressure	10.35 MPa									
PV	21 MPa/m/min									

FluoroNyliner* Linear Guide 1VC Benefits:

- Requires only one part number to specify the entire linear guide.
- Includes table top with standard tapped holes for quick and easy mounting of the work piece.
- Includes Ball Screw Assembly attachment holes for ease of assembly and actuation.
- Used in continuously supported applications when rigidity is required.

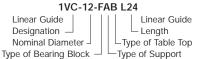
FluoroNyliner Linear Guide 1VC Components:


- 4 self-aligning FluoroNyliner polymer linear guides open type pillow blocks or 2 self-aligning FluoroNyliner open twin pillow blocks.
- 2 stainless steel 60 Case* LinearRace* Shaft Support Rail Assemblies.
- 1 mounting table top with work piece and Ball Screw Assembly attachment holes.

Specifying a Thomson Linear Guide:

1. Determine the proper system for your load and life requirements. 2. Select the part number. 3. Add the letter "L" followed by the overall length in inches, as a suffix to the part number.

Part Numbering System





Self-Aligning Pillow Blocks (Dimensions in inches)													
Part Number	Nom. Dia.	L1	H9	Н8	H5	B9	B8	B6	J	J1	Bolt	Hole	Wt. Ib
FNYBUPBO08A-XS	.50	1.50	1.12	.687	.25	2.00	.75	.69	1.69	1.00	#6	.16	.20
FNYBUPBO12A-XS	.75	1.88	1.56	.937	.31	2.75	1.00	.94	2.38	1.25	#8	.19	.51
FNYBUPBO16A-XS	1.00	2.63	2.00	1.187	.38	3.25	1.25	1.19	2.88	1.75	#10	.22	1.03
FNYBUPBO20A-XS	1.25	3.38	2.56	1.500	.43	4.00	1.63	1.50	3.50	2.00	#10	.22	2.15
FNYBUPBO24A-XS	1.50	3.75	2.94	1.750	.50	4.75	1.88	1.75	4.12	2.50	1/4	.28	3.29

Self-Aligning Twin Pillow Blocks												
Part	Nom.	L2	J3	Wt.								
Number	Dia.			lb								
FNYBUTWNO08A-XS	.50	3.5	2.5	.40								
FNYBUTWNO12A-XS	.75	4.5	3.5	1.02								
FNYBUTWNO16A-XS	1.00	6.0	4.5	2.06								
FNYBUTWNO20A-XS	1.25	7.5	5.5	4.30								
FNYBUTWNO24A-XS	1.50	9.0	6.5	6.88								

Housing Material: Aluminum Alloy Black Anodized

Housing Material: Aluminum Alloy Black Anodized

Type SRA Line	ype SRA LinearRace Shaft Support Rail Assembly (Dimensions in inches												
Part Number	Nom. Dia.	H1	H7	Br	K	Х	Y	G Bolt Hole		Wt. lb/ft			
SRA- 8-XS-SS	.50	1.125	.19	1.50	1.00	4	2	#6	.17	1.26			
SRA-12-XS-SS	.75	1.500	.25	1.75	1.25	6	3	#10	.22	2.50			
SRA-16-XS-SS	1.00	1.750	.25	2.13	1.50	6	3	1/4	.28	4.06			
SRA-20-XS-SS	1.25	2.125	.31	2.50	1.88	6	3	⁵ /16	.34	6.30			
SRA-24-XS-SS	1.50	2.500	.38	3.00	2.25	8	4	⁵ /16	.34	8.60			

LinearRace Shaft Support Rail Material: Aluminum Alloy Black Anodized Maximum length of LinearRace Shaft Support Rail is 72 inches. If longer continuous one-piece LinearRace Shaft Support Rails are required, contact the Thomson **Linear Guides** application engineering department.

Mountin	Mounting Table Top (Dimensions in inches)													inches)	
Nominal		All	Table To	ps		Table Top Size B					Table Top Size A				
Diameter	Т	М	J	H6	F5	T1	J1	J4	J5	N	T2	J3	J4	J5	N1
.50	5.5	3.25	1.69	.375	1/4-20	5.5	1.00	.34	.28	4.5	3.5	2.5	.50	.31	2.5
.75	7.5	4.50	2.38	.500	5/16-18	7.5	1.25	.41	.31	6.0	4.5	3.5	.50	.31	3.0
1.00	9.0	5.50	2.88	.500	³ /8-16	9.0	1.75	.53	.31	7.0	6.0	4.5	.75	.31	4.0
1.25	11.0	6.75	3.50	.750	1/2-13	11.0	2.00	.82	.38	8.5	7.5	5.5	1.00	.38	5.0
1.50	13.0	8.00	4.12	.750	1/2-13	13.0	2.50	.75	.44	10.0	9.0	6.5	1.25	.44	6.0

Material: Aluminum Alloy Black Anodized

Performance Note: For detailed explanations of FluoroNyliner Linear Guide Dynamic and Static Load Capacities, Frictional Characteristics, Wear Rates, Speeds, and Life Expectancy please contact Thomson Linear Guides Applications Engineering department.

Product Note: FluoroNyliner linear guides are shipped free of all lubricants. It is the responsibility of the product user to determine lubricant compatibility with the FluoroNyliner bearing material.

Product Options: FluoroNyliner linear guides are available with various inner race materials and platings to accommodate different environments.