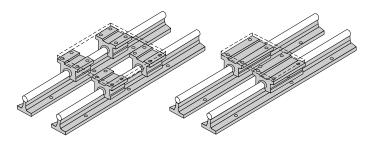
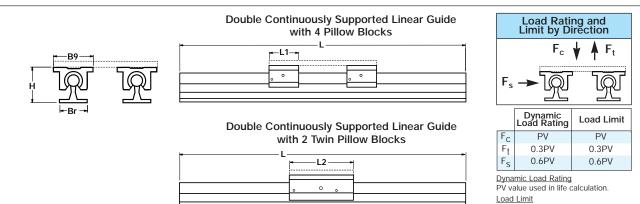
FluoroNyliner 1VB Linear Guide #5 Corrosive/Contaminated Environments



INCH



FluoroNyliner* Linear Guide 1VB Double Continuously Supported with 4 Pillow Blocks (Dimensions in inches)										
Part	Nominal	L1	Н	Br	B9	Pillow	Shaft			
Number	Diameter					Block	Support			
							Rail			
							Assembly			
1VB-08-FAO	.50	1.50	1.812	1.50	2.00	FNYBUPBO08A-XS	SRA-8-XS-SS			
1VB-12-FAO	.75	1.88	2.437	1.75	2.75	FNYBUPBO12A-XS	SRA-12-XS-SS			
1VB-16-FAO	1.00	2.63	2.937	2.13	3.25	FNYBUPBO16A-XS	SRA-16-XS-SS			
1VB-20-FAO	1.25	3.38	3.625	2.50	4.00	FNYBUPBO20A-XS	SRA-20-XS-SS			
1VB-24-FAO	1.50	3.75	4.250	3.00	4.75	FNYBUPBO24A-XS	SRA-24-XS-SS			

FluoroNyliner Lir	IuoroNyliner Linear Guide 1VB Double Continuously Supported with 2 Twin Pillow Blocks (Dimension									
Part	Nominal	L2	Н	Br	B9	Maximum	Pillow	Shaft		
Number	Diameter					Stroke	Block	Support		
						Length		Rail		
								Assembly		
1VB-08-HAO	.50	3.5	1.812	1.50	2.00	L-(3.5)	FNYBUTWNO08A-XS	SRA-8-XS-SS		
1VB-12-HAO	.75	4.5	2.437	1.75	2.75	L-(4.5)	FNYBUTWNO12A-XS	SRA-12-XS-SS		
1VB-16-HAO	1.00	6.0	2.937	2.13	3.25	L-(6.0)	FNYBUTWNO16A-XS	SRA-16-XS-SS		
1VB-20-HAO	1.25	7.5	3.625	2.50	4.00	L-(7.5)	FNYBUTWNO20A-XS	SRA-20-XS-SS		
1VB-24-HAO	1.50	9.0	4.250	3.00	4.75	L-(9.0)	FNYBUTWNO24A-XS	SRA-24-XS-SS		

Maximum Operating Parameters per Bearing

Maximum allowable PV applied to bearing.

Characteristic	Limit
Liner Temperature Range	-240° C to 288° C (-400° F to 550° F)
Velocity, dry	42.7 m/min. Continuous
Velocity, dry	122 m/min. Intermittent
Velocity, lubricated	122 m/min. Continuous
Pressure	10.35 MPa
PV	21 MPa/m/min

FluoroNyliner* Linear Guide 1VB Benefits:

- Requires only one part number to specify the entire linear guide.
- Allows for custom table mounting.
- Used in continuously supported applications when rigidity is required.

FluoroNyliner Linear Guide 1VB Components:

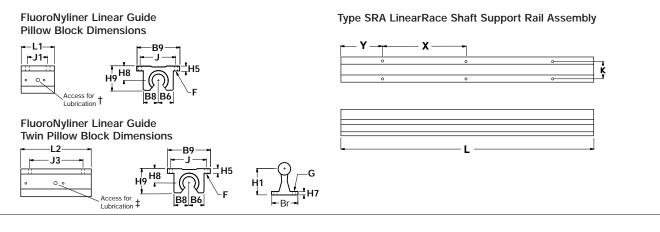
- 4 self-aligning FluoroNyliner* Bushing bearing open pillow blocks or 2 self-aligning FluoroNyliner Bushing bearing open twin pillow blocks.
- 2 Stainless Steel 60 Case* LinearRace* Shaft Support Rail Assemblies.

Specifying a Thomson Linear Guide:

1. Determine the proper system for your load and life requirements. 2. Select the part number. 3. Add the letter "L" followed by the overall length in inches, as a suffix to the part number.

Part Numbering System





Self-Aligning Pillow Blocks (Dimensions in inches												inches)	
Part	Nom.	L1	H9	H8	H5	B9	B8	B7	J	J1	F		Wt.
Number	Dia.										Bolt	Hole	lb
FNYBUPBO08A-XS	.50	1.50	1.12	.687	.25	2.00	.75	.69	1.69	1.00	#6	.16	.20
FNYBUPBO12A-XS	.75	1.88	1.56	.937	.31	2.75	1.00	.94	2.38	1.25	#8	.19	.51
FNYBUPBO16A-XS	1.00	2.63	2.00	1.187	.38	3.25	1.25	1.19	2.88	1.75	#10	.22	1.03
FNYBUPBO20A-XS	1.25	3.38	2.56	1.500	.43	4.00	1.63	1.50	3.50	2.00	#10	.22	2.15
FNYBUPBO24A-XS	1.50	3.75	2.94	1.750	.50	4.75	1.88	1.75	4.12	2.50	¹ /4	.28	3.29

Housing Material: Aluminum Alloy Black Anodized

Self-Aligning Twin Pillow Blocks									
Part Number	Nom. Dia.	L2	J3	Wt. Ib.					
FNYBUTWNO08A-XS	.500	3.50	2.50	.40					
FNYBUTWNO12A-XS	.750	4.50	3.50	1.02					
FNYBUTWNO16A-XS	1.00	6.00	4.50	2.06					
FNYBUTWNO20A-XS	1.25	7.50	5.50	4.30					
FNYBUTWNO24A-XS	1.50	9.00	6.50	6.88					

Housing Material: Aluminum Alloy Black Anodized

Performance Note: For detailed explanations of FluoroNyliner Linear Guide Dynamic and Static Load Capacities, Frictional Characteristics, Wear Rates, Speeds, and Life Expectancy please contact Thomson Linear Guides Applications Engineering department.

Product Note: FluoroNyliner linear guides are shipped free of all lubricants. It is the responsibility of the product user to determine lubricant compatibility with the FluoroNyliner bearing material.

Product Options: FluoroNyliner linear guides are available with various inner race materials and platings to accommodate different environments.

Type SRA LinearRace Shaft Support Rail Assembly (Dimensions in Inches											
Part	Nom.	H1	H7	Br	K	Х	Y		Wt.		
Number	Dia.							Bolt	Hole	lb/ft	
SRA-8-XS-SS	.50	1.125	.19	1.50	1.00	4	2	#6	.17	1.26	
SRA-12-XS-SS	.75	1.500	.25	1.75	1.25	6	3	#10	.22	2.50	
SRA-16-XS-SS	1.00	1.750	.25	2.13	1.50	6	3	1/4	.28	4.06	
SRA-20-XS-SS	1.25	2.125	.31	2.50	1.88	6	3	⁵ /16	.34	6.30	
SRA-24-XS-SS	1.50	2.500	.38	3.00	2.25	8	4	⁵ /16	.34	8.60	

LinearRace Support Rail Material: Aluminum Alloy Black Anodized

Maximum length of LinearRace shaft support rail is 72 inches. If longer continuous one-piece LinearRace Support Rails are required, contact the Thomson Linear Guide Application Engineering department.