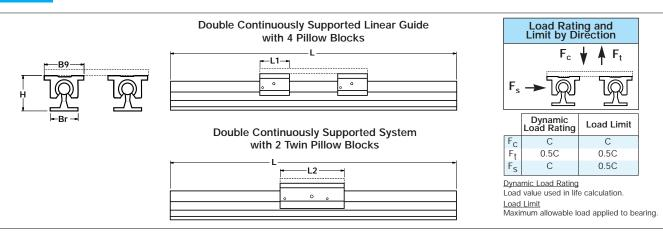
Continuous Support 1CB

Linear Guide #6

Fully Supported, Highest Performance Industry Standard Dimensions





Continuously Su	pported Linea	(Dimens	sions in inches)				
Part	Nominal	L1	Н	Br	B9	Pillow	Shaft
Number	Diameter					Block	Support
							Rail
							Assembly
1CB-08-FAO	.50	1.50	1.812	1.50	2.00	SPB-8-OPN-XS	SRA-8-XS
1CB-12-FAO	.75	1.88	2.437	1.75	2.75	SSUPBO-12-XS	SRA-12-XS
1CB-16-FAO	1.00	2.63	2.937	2.13	3.25	SSUPBO-16-XS	SRA-16-XS
1CB-20-FAO	1.25	3.38	3.625	2.50	4.00	SSUPBO-20-XS	SRA-20-XS
1CB-24-FAO	1.50	3.75	4.250	3.00	4.75	SSUPBO-24-XS	SRA-24-XS

Continuously Su	(Dimensi	ions in inches)						
Part	Nominal	L2	Н	Br	B9	Maximum	Pillow	Shaft
Number	Diameter					Stroke	Block	Support
						Length		Rail
								Assembly
1CB-08-HAO	.50	3.5	1.812	1.50	2.00	L-(3.5)	TWN-8-OPN-XS	SRA-8-XS
1CB-12-HAO	.75	4.5	2.437	1.75	2.75	L-(4.5)	SSUTWNO-12-XS	SRA-12-XS
1CB-16-HAO	1.00	6.0	2.937	2.13	3.25	L-(6.0)	SSUTWNO-16-XS	SRA-16-XS
1CB-20-HAO	1.25	7.5	3.625	2.50	4.00	L-(7.5)	SSUTWNO-20-XS	SRA-20-XS
1CB-24-HAO	1.50	9.0	4.250	3.00	4.75	L-(9.0)	SSUTWNO-24-XS	SRA-24-XS

Continuously Supported Linear Guide 1CB Benefits:

- Requires only one part number to specify the entire linear guide.
- Allows for custom table mounting.
- Used in continuously supported applications when rigidity is required.

Continuously Supported Linear Guide 1CB Components: †

- 4 Super Smart Ball Bushing* open type pillow blocks or 2 Super Smart Ball Bushing open type twin pillow blocks.
- 2 60 Case* LinearRace* shaft
 Support Rail Assemblies.

Specifying a Thomson Linear Guide:

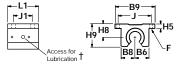
1. Determine the proper system for your load and life requirements. 2. Select the part number. 3. Add the letter "L" followed by the overall length in inches, as a suffix to the part number.

Part Numbering System

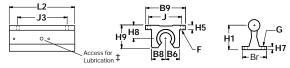
1CB-12-FAO L24

Linear Guide
Designation
Nominal Diameter
Type of Bearing Block
Linear Guide
Length
Type of Support


Type SSUPBO Open Type Super Smart Ball Bushing Pillow Block Type SPB-OPN Open Type Ball Bushing Pillow Block



Type SSUTWN Open Type Super Smart Ball Bushing Twin Pillow Block Type TWN-OPN Open Type Ball Bushing Twin Pillow Block



Type SRA LinearRace Shaft Support Rail Assembly



Size .500 inch has oil lubricant fitting.
Sizes .625 and above have ¹/₄-28 access for lubrication.

Type SPB-OPN and SSUPBO Pillow Blocks (Dimensions in Inches)									Type TWN-OPN a	nd SSU	TWNO	Pillow B	Blocks					
Part Number	Nom. Dia.	L1	H9	H8	H5	В9	B8	B6	J	J1	Bolt	Hole	Wt. Ib	Part Number	Nom. Dia.	L2	J3	Wt.
SPB-8-OPN-XS	.50	1.50	1.12	.687	.25	2.00	.75	.69	1.69	1.00	#6	.16	.20	TWN-8-OPN-XS	.50	3.5	2.5	.40
SSUPBO-12-XS	.75	1.88	1.56	.937	.31	2.75	1.00	.94	2.38	1.25	#8	.19	.51	SSUTWNO-12-XS	.75	4.5	3.5	1.02
SSUPBO-16-XS	1.00	2.63	2.00	1.187	.38	3.25	1.25	1.19	2.88	1.75	#10	.22	1.03	SSUTWNO-16-XS	1.00	6.0	4.5	2.06
SSUPBO-20-XS	1.25	3.38	2.56	1.500	.43	4.00	1.63	1.50	3.50	2.00	#10	.22	2.15	SSUTWNO-20-XS	1.25	7.5	5.5	4.30
SSUPBO-24-XS	1.50	3.75	2.94	1.750	.50	4.75	1.88	1.75	4.12	2.50	1/4	.28	3.29	SSUTWNO-24-XS	1.50	9.0	6.5	6.88

Housing Material: Aluminum Alloy Black Anodized

Housing Material: Aluminum Alloy Black Anodized

Type SRA LinearRace Shaft Support Rail Assembly (Dimensions in Inches)										
Part	Nom.	H1	H7	Br	K	Х	Υ	(G	Wt.
Number	Dia.							Bolt	Hole	lb/ft
SRA-8-XS	.50	1.125	.19	1.50	1.00	4	2	#6	.17	1.26
SRA-12-XS	.75	1.500	.25	1.75	1.25	6	3	#10	.22	2.50
SRA-16-XS	1.00	1.750	.25	2.13	1.50	6	3	1/4	.28	4.06
SRA-20-XS	1.25	2.125	.31	2.50	1.88	6	3	⁵ /16	.34	6.30
SRA-24-XS	1.50	2.500	.38	3.00	2.25	8	4	⁵ /16	.34	8.60

LinearRace Shaft Support Rail Material: Aluminum Alloy Black Anodized

Maximum length of LinearRace Shaft Support Rail is 72 inches. If longer continuous one-piece LinearRace Shaft Support Rails are required, contact the Thomson **Linear Guide** Application Engineering department.

Dynamic Lo	on inches travel)		
Linear Guide Assembly Part No.	Dynamic Load Rating, C (lb _f) (Even Distribution)	Pillow Block Part No.	Pillow Block Dynamic Load Rating, C (lb _f)
1CB-08-FAO	580	SPB-8-OPN-XS	145
1CB-12-FAO	3600	SSUPBO-12-XS	900
1CB-16-FAO	6000	SSUPBO-16-XS	1500
1CB-20-FAO	7460	SSUPBO-20-XS	1865
1CB-24-FAO	12320	SSUPBO-24-XS	3080

Dynamic Load Rating (C) Matrix (4 million inches trave									
Linear Guide Assembly Part No.	Dynamic Load Rating, C (lb _f) (Even Distribution)	Pillow Block Part No.	Pillow Block Dynamic Load Rating, C (lb _f)						
1CB-08-HAO	580	TWN-8-OPN-XS	290						
1CB-12-HAO	3600	SSUTWNO-12-XS	1800						
1CB-16-HAO	6040	SSUTWNO-16-XS	3020						
1CB-20-HAO	7460	SSUTWNO-20-XS	3730						
1CB-24-HAO	12320	SSUTWNO-24-XS	6160						

[†] Super Ball Bushing* bearings are used in .500 inch size pillow blocks.