

Electrak® Throttle Actuator

The Next Generation of Throttle Control Technology





Introducing the Thomson Electrak® Throttle Actuator

Transforming throttle control through innovative design

Thomson has taken the rugged, dependable features of the E050 Electrak® actuator and added capabilities making the throttle actuator an ideal solution for industrial vehicles where throttle control is required. It offers:

- Trusted performance
- Simplified installation
- Space-saving design
- Reduced environmental impact
- Minimal maintenance

Simplify installation and increase operator safety and productivity with the space-saving design and electromechanical interface, allowing engine speed controls to be placed in ergonomic positions.

Reduce the environmental impact of a vehicle by utilizing on-board electronic options such as the analog position feedback sensor, electronic limit switches, and CANBUS communication (SAE J1939), to automatically control engine RPM based upon engine demand to increase productivity while reducing fuel consumption, noise and emissions.


The rugged aluminum housing offers IP69K/IP67 sealing and is e-coated for corrosion resistance to make the throttle actuator virtually maintenance-free.

Need something extra? The Electrak® Throttle actuator can be tailored to your specific application requirements and Thomson engineers are always available to help select an actuator for your application needs.



The Electrak® Throttle Actuator at a Glance

The Electrak® Throttle Actuator was developed to be the most robust, reliable, and versatile actuator for throttle control applications. Enjoy a simpler and more efficient vehicle design process with the following product innovations:



Applications

- Agricultural vehicles
- Marine applications
- Street sweepers
- Auxiliary engines
- Mobile generators
- Construction equipment
- Military and rescue vehicles

- Trucks
- Fork lifts
- Pump trucks
- Garden and forestry equipment
- Mass transport vehicles
- Mining equipment
- Industrial automation



Specifications



Standard Features and Benefits

- Designed for industrial applications
- Rugged aluminum housing with IP69K/IP67 sealing
- E-coated housing for corrosion resistance
- Minimal maintenance
- Integrated electronic options
- High end features at a low cost
- Integrated mounting holes

General Specifications				
Parameter	Electrak Throttle			
Screw type	worm			
Internally restrained	yes			
Manual override	no			
Dynamic braking with option CN with option NP, FN, FP	yes no			
Holding brake	no (self locking)			
End of stroke protection	yes			
Mid stroke protection	yes			
Motor protection with temperature rating S with temperature rating E	auto reset thermal switch			
Motor connection	flying leads or Deutsch connector			
Certificates	CE, RoHS			
Options	extended temperature range adapter orientation right angle cable exit analog position feedback sensor internal end of stroke limit switches CANBUS SAE J1939			


Performance Specifications				
Parameter	Electrak Throttle			
Maximum load, dynamic / static ET • • -084 ⁽¹⁾ ET • • -174	[N (lbf)]	45 (10) / 90 (20) 130 (30) / 260 (60)		
Speed, no load / at max. load ET • • -084 (1) ET • • -174	[mm/s (in/s)]	96 (3.7) / 83 (3.3) 48 (1.9) / 37 (1.45)		
Available input voltages	[VDC]	12, 24		
Current draw, max. (2) 12 VDC models 24 VDC models	[A]	4 2		
Operating temperature, min	[°C (F)]	- 40 (-40)		
Operating temperature, max $ET \bullet \bullet - \bullet \bullet \bullet - \bullet S$ $ET \bullet \bullet - \bullet \bullet \bullet - \bullet E$	[°C (F)]	85 (185) 125 (257)		
Full load duty cycle @ 25°C (3)	[%]	50		
End play, maximum	[mm (in)]	1.5 (0.06)		
Restraining torque	[Nm (lbf-in)]	0		
Motor cable lead cross section	[mm²(AWG)]	0.8 (18)		
Motor cable length	[mm (in)]	165 (6.5)		
Protection class		IP69K, IP67		
Operational life	[cycles]	500,000		
Retracted length	[mm [in)]	184.7 (7.27)		
Stroke length	[mm [in)]	50.8 (2)		
Weight	[kg (lbs)]	1.11 (2.5)		
Analog feedback sensor linearity	[± %]	1		

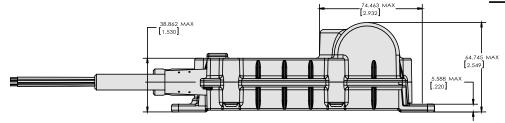
⁽¹⁾ The ET••-084 (high speed version) can only be ordered in combination with operating temperature rating E.

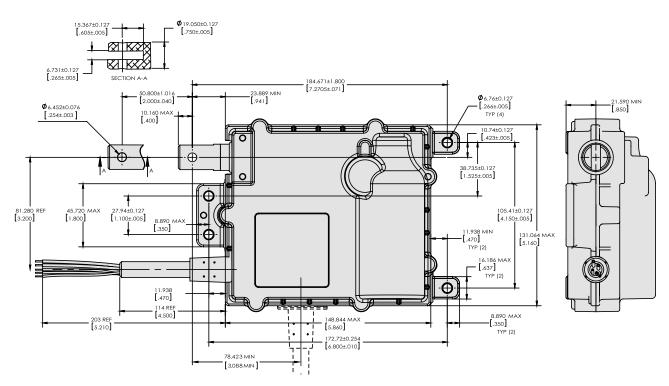
Max. current draw ratings do not include motor inrush current. Typical inrush current values are 12 A at 12 VDC and 6 A at 24 VDC.

 $[\]ensuremath{^{(3)}}$ For all models and load ranges.

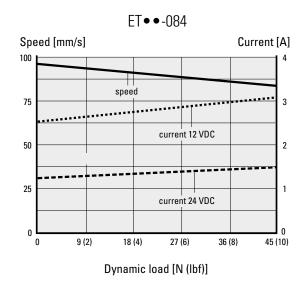
Dimensions and Performance Diagrams

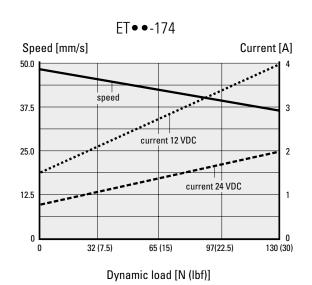






Performance Diagrams







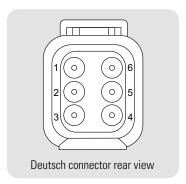
Electrical Installation

Cable and Connector Installation

Connect the actuator according to the table below. Actuator will extend if connected as in the table, shift polarity between red (pin 1) and black (pin 3) leads and it will retract. Mating Deutsch connector kit can be ordered from Thomson (P/N 9100-448-021). Note: Connector pin 2 is not used, but contains a sealing plug.

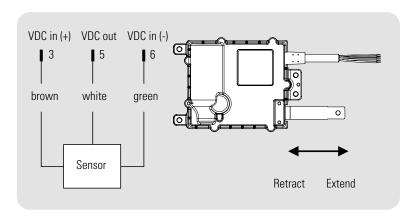
Option name and order key code	Lead color or Deutsch DTM04-6P connector pin number					
	Red (1)	Black (3)	Brown (4)	White (5)	Green (6)	
Analog position feedback sensor (NP)	Motor (+)	Motor (-)	VDC in (+)	VDC out	VDC in (-)	
End of stroke limit switches (FN)	Motor (+)	Motor (-)	-	-	-	
Analog position feedback sensor and limit switches (FP)	Motor (+)	Motor (-)	VDC in (+)	VDC out	VDC in (-)	
CANBUS SAE J1939 (CN)	Power (+)	Power (-)	CAN High	CAN Shield*	CAN Low	

^{*} Not required to connect.



Analog Position Feedback Sensor Installation Data

Brown (pin 3) and green (pin 6) are connected to a voltage source. When extending the actuator the voltage will increase between green (pin 6) and white (pin 5).



Sensor Specifications		
Input voltage, max. (VDC in)	[VDC]	32
Output voltage (VDC out) at fully retracted at fully extended	[VDC]	< 5 % VDC in > 75% VDC in
Max. output current	[mA]	1
Linearity	[± %]	1

Ordering Key

Ordering Key							
Position	1	2	3	4	5	6	7
Example	ET12-	084-	S	S	NP	1	S
1. Actuator type and supply voltage ET12- = Electrak Throttle, 12 VDC ET24- = Electrak Throttle, 24 VDC			4. Temperature rating S = standard: -40 (-40) to +85 (+185) °C (F) E = high temperature: -40 (-40) to +125 (+257) °C (F)			6. Connection options 1 = flying leads 2 = Deutsch DTM04-6P connector	
2. Max. dynamic load and speed version 084- = 45 N (10 lbf), high speed (1) 174- = 130 N (30 lbf), standard speed			5. Control option NP = analog position feedback sensor FN = end of stroke limit switches FP = analog position feedback sensor and end of			7. Adapter options S = standard adapter orientation M = adapter rotated 90°	
3. Harness orientation S = parallel to adapter R = rotated 90° in housing		stroke limit switches CN = CANBUS SAE J1939			S		
S							
R							

(1) Can only be ordered with high temperature rating (code E in position 4). Note that there is no thermal switch to protect the motor on the high temperature rated models.

USA, CANADA and MEXICO

Thomson

203A West Rock Road Radford, VA 24141, USA Phone: 1-540-633-3549 Fax: 1-540-633-0294

E-mail: thomson@thomsonlinear.com Literature: literature.thomsonlinear.com

EUROPE

United Kingdom

Thomson

Office 9, The Barns Caddsdown Business Park Bideford, Devon, EX39 3BT Phone: +44 (0) 1271 334 500

E-mail: sales.uk@thomsonlinear.com

Germany

Thomson

Nürtinger Straße 70 72649 Wolfschlugen Phone: +49 (0) 7022 504 403

Fax: +49 (0) 7022 504 405

E-mail: sales.germany@thomsonlinear.com

France

Thomson

Phone: +33 (0) 243 50 03 30 Fax: +33 (0) 243 50 03 39

E-mail: sales.france@thomsonlinear.com

Italy

Thomson

Via per Cinisello 95/97 20834 Nova Milanese (MB) Phone: +39 0362 366406 Fax: +39 0362 276790

E-mail: sales.italy@thomsonlinear.com

Spain

Thomson

E-mail: sales.esm@thomsonlinear.com

Sweden

Thomson Estridsväg 10 29109 Kristianstad Phone: +46 (0) 44 24 67 00 Fax: +46 (0) 44 24 40 85

E-mail: sales.scandinavia@thomsonlinear.com

ASIA

Asia Pacific

Thomson

E-mail: sales.apac@thomsonlinear.com

China

Thomson

Rm 2205, Scitech Tower 22 Jianguomen Wai Street

Beijing 100004

Phone: +86 400 6661 802 Fax: +86 10 6515 0263

E-mail: sales.china@thomsonlinear.com

India

Thomson

c/o Fortive India Pvt. Ltd.

Unit No. FF A 07

Art Guild House, A Wing, 1st Floor, L.B.S Marg

Kurla - West, Mumbai - 400070 India

Phone: +0091 22 6249 5043

Email: sales.india@thomsonlinear.com

Japan

Thomson

Minami-Kaneden 2-12-23, Suita

Osaka 564-0044 Japan Phone: +81-6-6386-8001 Fax: +81-6-6386-5022 E-mail: csjapan@scgap.com

South Korea

Thomson ROA

704 ASEM Tower (Samsung-dong) 517 Yeongdong-daero, Gangnam-gu Seoul, S. Korea, Zip Code: 06164 Phone: +82 2 6917 5048 & 5049 Fax: +82 2 528 1456 & 1457

E-mail: sales.korea@thomsonlinear.com

SOUTH AMERICA

Brazil

Thomson

Av. Tamboré, 1077 Barueri, SP - 06460-000 Phone: +55 11 3616-0191 Fax: +55 11 3611 1982

E-mail: sales.brasil@thomsonlinear.com

